YASS: Yet Another Suffix Stripper

PRASENJIT MAJUMDER, MANDAR MITRA, SWAPAN K. PARUI, and GOBINDA KOLE Indian Statistical Institute PABITRA MITRA Indian Institute of Technology and KALYANKUMAR DATTA Jadavpur University

Stemmers attempt to reduce a word to its stem or root form and are used widely in information retrieval tasks to increase the recall rate. Most popular stemmers encode a large number of languagespecific rules built over a length of time. Such stemmers with comprehensive rules are available only for a few languages. In the absence of extensive linguistic resources for certain languages, statistical language processing tools have been successfully used to improve the performance of IR systems. In this article, we describe a clustering-based approach to discover equivalence classes of root words and their morphological variants. A set of string distance measures are defined, and the lexicon for a given text collection is clustered using the distance measures to identify these equivalence classes. The proposed approach is compared with Porter's and Lovin's stemmers on the AP and WSJ subcollections of the Tipster dataset using 200 queries. Its performance is comparable to that of Porter's and Lovin's stemmers, both in terms of average precision and the total number of relevant documents retrieved. The proposed stemming algorithm also provides consistent improvements in retrieval performance for French and Bengali, which are currently resource-poor.

Categories and Subject Descriptors: H.3.1 [Information Storage and Retrieval]: Content Analysis and Indexing—Indexing methods; linguistic processing

General Terms: Algorithms, Experimentation, Performance

Additional Key Words and Phrases: Bengali, clustering, corpus, French, Indian languages, stemming, string similarity

ACM Reference Format:

Majumder, P., Mitra, M., Parui, S. K., Kole, G., Mitra, P., and Datta, K. 2007. YASS: Yet another suffix stripper. ACM Trans. Inform. Syst. 25, 4, Article 18 (October 2007), 20 pages. DOI = 10.1145/1281485.1281489 http://doi.acm.org/10.1145/1281485.1281489

Authors' addresses: P. Majumder (corresponding author), M. Mitra, S. K. Parui, G. Kole, Indian Statistical Institute, 203 Barrackpore Trunk Road, Kolkata 700108, India; email: Prasenjit@ isical.ac.in; P. Mitra, Indian Institute of Technology, Kharagpur-721 302, India; K. Datta, Jadavpur University, 188 Raja S. C. Mallik Road, Calcutta- 700 032, India.

Permission to make digital or hard copies of part or all of this work for personal or classroom use is granted without fee provided that copies are not made or distributed for profit or direct commercial advantage and that copies show this notice on the first page or initial screen of a display along with the full citation. Copyrights for components of this work owned by others than ACM must be honored. Abstracting with credit is permitted. To copy otherwise, to republish, to post on servers, to redistribute to lists, or to use any component of this work in other works requires prior specific permission and/or a fee. Permissions may be requested from Publications Dept., ACM, Inc., 2 Penn Plaza, Suite 701, New York, NY 10121-0701 USA, fax +1 (212) 869-0481, or permissions@acm.org. © 2007 ACM 1046-8188/2007/10-ART18 \$5.00 DOI 10.1145/1281485.1281489 http://doi.acm.org/ 10.1145/1281485.1281489

18:2 • P. Majumder et al.

1. INTRODUCTION

In the cross-language information retrieval (CLIR) road map, discussed by Gey et al. [2002] at SIGIR 2002, our attention was drawn towards the challenge of retrieval from languages with poor resources. It was mentioned that the languages of the Indian subcontinent have received very little attention in terms of language-specific resource building, although Indian languages are widely spoken in South Asian countries and the population in this part of the world is considerably large. Of the Indic languages, Bengali covers the largest share of Eastern India and is also the state language of Bangladesh. With the proliferation of the Internet in India and Bangladesh over the last decade, the presence of the Bengali community on the World Wide Web has become substantial and significant online resources, such as newspapers, webzines, etc., have been created. Thus there arises a need for information retrieval from Bengali language documents.

The IR task is generally divided into two major components: indexing and retrieval. While the standard indexing and retrieval approaches that have been developed and studied in the context of English language IR may be easily adopted for Bengali, certain language-specific components need investigation. The indexing process typically represents documents as a collection of keywords and their corresponding weights and usually consists of the following steps: (a) tokenization; (b) stopword removal; (c) stemming; (d) phrase recognition; and (e) term weighting. Of these, stopword detection and stemming are language-dependent modules.

The words in any natural language text are inflected according to some linguistic rules of that language. Inflection may occur by adding a suffix/affix to the terms, or in some cases the entire term may be changed. Stemming aims to identify morphological classes that share common roots. Most of the existing stemmers use an extensive set of linguistic rules for this purpose. Rule-based stemmers for most resource-poor languages are either unavailable or lack comprehensive coverage. In this article, we look at the problem of stemming for such resource-poor languages (in particular, for Bengali). Purely unsupervised statistical clustering techniques which do not assume any language-specific information are proposed for this purpose.

Bengali is a highly inflectional language where 1 root may have more than 20 morphological variants. In most cases, variants are generated by adding suffixes to the root word. There also exists a large set of compound words where two roots can join together to form a compound word, and that compound may also have some morphological variants. For example, the word *dhan* means wealth and *haran* means looting or robbing. These two roots combine to form *dhanaharan*, which means robbing of wealth. Now *dhanaharan* can produce morphological variants like *dhanaharankari* and *dhanaharankarider*, where *kari* and *der* are standard suffixes.

It may be possible to formulate a set of stemming rules for Bengali that would convert a given word to its stem. However, in view of the nature of the language, this is likely to be a difficult and time-consuming process. Further, since a similar task may be needed for other Indic languages, our goal is to

eliminate the use of linguistic information, and use a purely corpus-based approach instead. We therefore propose a stemming scheme where no linguistic input is considered. We believe this scheme can be adopted for other Indian languages like Hindi, Gujarati, etc., as well as English and French, all of which are also primarily suffixing in nature.

We start with a lexicon extracted from a Bengali news corpus of 50,000 documents. The lexicon contains more than 300,000 terms. A set of string distance measures is defined, and complete linkage clustering is used to discover equivalence classes from the lexicon. Some infrequent cases arise where clusters correspond to multiple roots and their morphological variants. To choose the most representative canonical form from these multiroot clusters, we use some postprocessing for each cluster. In order to evaluate the effectiveness of the proposed stemming algorithm, we tested its performance on English and French using standard datasets employed at TREC and CLEF. The performance of the proposed stemmer is comparable to that of traditional rule-based stemmers, namely Porter's [1980] and Lovin's [1968]. Some preliminary experiments with Bengali also yield promising results.

In the following section, we give a brief background on statistical stemming. Sections 3 and 4 present the distance measures we used and the lexiconclustering-based approach. Experimental results in support of our approach are given in Section 5. In the last section, we discuss some issues arising out of our work and outline some directions for further study.

2. BACKGROUND

Stemming is generally considered as a recall-enhancing device. For languages with relatively simple morphology, the influence of stemming is less than for those with a more complex morphology. Most of the stemming experiments done so far are for English and other west European languages [Porter 1980; Krovetz 2000].

In TREC-4, Buckley et al. [1995] demonstrated that a simple stemmer could be easily constructed for Spanish without knowledge of the language by examining lexicographically similar words to discover common suffixes. Goldsmith [Goldsmith et al. 2000; Goldsmith 2001] did suffix discovery, employing automorphology, a minimum-description-length-based algorithm that determines the suffixes present in a language sample with no prior knowledge of the language. The frequency of stems and suffixes that would result from every possible breakpoint in each term in a collection is examined. An optimal breakpoint for each token is then selected by applying the constraint that every instance of a token must have the same breakpoint, and then choosing breakpoints for each unique token that minimize the number of bits needed to encode the collection. This "minimum description length" criterion captures the intuition that breakpoints should be chosen such that each token is partitioned into a relatively common stem and a relatively common suffix. Both Buckley et al. [1995] and Goldsmith [Goldsmith et al. 2000; Goldsmith 2001] demonstrate the effectiveness of statistical suffix discovery in information retrieval; however, Goldsmith's approach appears to be highly computationally intensive,

18:4 • P. Majumder et al.

with execution times for an initial implementation running into days for moderately sized datasets. Very recently, Bacchin et al. [2005] validated that the stemmers generated by a probabilistic model are as effective as those based on linguistic knowledge.

Oard et al. [2001] did suffix discovery statistically from a text collection and eliminated them from the word endings to get the stemmed output. In this experiment, the end n-grams frequenies the strings were counted (where n = 1, 2, 3, 4) for the first 500,000 words of the text collection. Each instance of every word was considered to get these frequencies. Then, the frequency of the most common subsuming n-gram suffix was subtracted from the frequency of the corresponding (n-1)-gram. For example, the frequency of "ing" was subtracted from the frequency of "ng", as in most cases "ng" occurred as a part of "ing". With these revised frequencies, all n-gram suffixes (n = 2, 3, 4) were sorted in decreasing order. It was observed that the count versus rank plot was convex for English and so the rank at which the second derivative was maximum was chosen as the cutoff limit for the number of suffixes for each length.

Xu and Croft [1998] analyzed the cooccurrence of word variants in a corpus to build a stemmer. They refined Porter's stemmer using knowledge from the text collection and observed interesting improvements. This shows that corpusbased analysis of word variants can be used to enhance the performance of stemming algorithms. They extended their approach to Spanish and reported improvements in recall. Xu and Croft [1998] used a variant of expected mutual information to measure the significance of the association of words. Their basic consideration was that word variants which should be conflated will occur in the same documents or text windows (100 words). Their approach splits up stem classes created by aggressive stemmers like Porter's [1980]. The stem classes are reclustered based on a cooccurrence measure which is language independent in that it can be applied to any set of stem classes.

In this context, we note that Arabic IR has been receiving increasing attention since TREC 2001. The availability of a test collection has provided a major boost to research, enabling the formulation of large-scale experiments and the investigation of stemming effects in quantitative terms. Language resources for Arabic are scarce and applying linguistic knowledge is expensive. Rule-based stemmers like Porter's [1980] are difficult to customize for this language. This is true for Indian languages also. In order to include these languages in information retrieval services, a generic solution is strongly needed. Statistical approaches have the potential of providing an acceptable solution in this scenario. Statistical techniques exploit word (co-) occurrence patterns in a corpus. Alternatively, related words can be grouped based on various string-similarity measures to infer stemming rules. N-gram-based string-similarity measures are often used for grouping related words. In Arabic stemming experiments, Roeck and Al-Fares [2000] used the dice coefficient to measure string distance and clustered the result to generate equivalence classes of words in Arabic. Initially, affixes were removed using some linguistic knowledge and then terms were clustered. Significant improvement over the Adamson and Boreham [1974] algorithm was observed for the dataset

ACM Transactions on Information Systems, Vol. 25, No. 4, Article 18, Publication date: October 2007.

considered. Rogati et al. [2003] used a machine-learning approach to build an Arabic stemmer. Their scheme was statistical machine-translation-based, where an English stemmer and a parallel corpus of 10,000 sentences was used for training. Later, monolingual, unannotated text was used for further improvement. This semisupervised suffix stripper gives notable improvement for Arabic information retrieval in terms of precision. Larkey et al. [2002] extended the approach of Xu and Croft for Arabic stemming.

Ramanathan and Rao [2003] report the only work on Indian language (i.e., Hindi) stemming. They use a handcrafted suffix list. The suffixes are eliminated from word endings based on some rules. No recall/precision-based evaluation of the work has been reported; thus the effectiveness of this stemming procedure is difficult to estimate. In the Hindi CLIR experiments done for TIDES (translingual information detection, extraction, and summarization) 2003, Larkey et al. [2002] identified a list of 27 suffixes and stripped them from word endings to get the stemming effect. In the surprise language evaluation, they compared both the stemmers and observed that stemming improves retrieval performance on unexpanded monolingual queries. For the cross-lingual run using query expansion for both English and Hindi, the retrieval performance was poorer than the baseline run.

3. STRING DISTANCE MEASURES

Distance functions map a pair of strings *s* and *t* to a real number *r*, where a smaller value of *r* indicates greater similarity between *s* and *t*. We define a set of string distance measures $\{D_1, D_2, D_3, D_4\}$ for clustering the lexicon. The main intuition behind defining these distances was to reward long matching prefixes, and to penalize an early mismatch.

Given two strings $X = x_0 x_1 \dots x_n$ and $Y = y_0 y_1 \dots y_{n'}$, we first define a Boolean function p_i (for penalty) as follows:

$$p_i = \begin{cases} 0 & \text{if } x_i = y_i & 0 \le i \le \min(n, n') \\ 1 & \text{otherwise} \end{cases}$$

Thus, p_i is 1 if there is a mismatch in the *i*th position of X and Y. If X and Y are of unequal length, we pad the shorter string with null characters to make the string lengths equal. Let the length of the strings be n + 1. We now define D_1 as follows:

$$D_1(X,Y) = \sum_{i=0}^n \frac{1}{2^i} p_i \tag{1}$$

Our initial investigations suggested that a more effective distance measure could be formulated by considering matches only up to the first mismatch, and penalizing all subsequent character positions. Accordingly, we define D_2 , D_3 , and D_4 as follows. In the equations to follow, *m* denotes the position of the first mismatch between *X* and *Y* (i.e., $x_0 = y_0$, $x_1 = y_1, \ldots, x_{m-1} =$

ACM Transactions on Information Systems, Vol. 25, No. 4, Article 18, Publication date: October 2007.

0	1	2	3	4	5	6	7	8	9	10	11	12	13		0	1	2	3	4	5	6	7	8	9
а	s	t	r	ο	n	0	m	е	r	x	x	x	x		a	s	t	r	0	n	о	m	е	r
а	s	t	r	ο	n	0	m	V	с	а	I	I	у		a	s	t	6	n	i	s	h	x	x
$D_1 = \frac{1}{2^8} + \frac{1}{2^9} + \ldots + \frac{1}{2^{13}} = 0.0077$							$D_1 = \frac{1}{2^3} + \ldots + \frac{1}{2^9} = 0.2480$																	
$D_2 = \frac{1}{8} \times (\frac{1}{2^0} + \ldots + \frac{1}{2^{13-8}}) = 0.2461$							$D_2 = \frac{1}{3} \times (\frac{1}{2^0} + \ldots + \frac{1}{2^{9-3}}) = 0.6615$																	
$D_3 = \frac{6}{8} \times (\frac{1}{2^0} + \ldots + \frac{1}{2^{13-8}}) = 1.4766$						$D_3 = \frac{7}{3} \times (\frac{1}{2^0} + \ldots + \frac{1}{2^{9-3}}) = 4.6302$																		
$D_4 = \frac{6}{14} \times \left(\frac{1}{2^0} + \ldots + \frac{1}{2^{13-8}}\right) = 0.8438$							$D_4 = \frac{7}{10} \times (\frac{1}{2^0} + \ldots + \frac{1}{2^{9-3}}) = 1.3891$																	
Edit distance $= 6$					Edit distance $= 5$																			

Fig. 1. Calculation of various distance measures.

 y_{m-1} , but $x_m \neq y_m$).

$$D_2(X,Y) = \frac{1}{m} \times \sum_{i=m}^n \frac{1}{2^{i-m}} \quad \text{if } m > 0, \quad \infty \text{ otherwise}$$
(2)

$$D_3(X,Y) = \frac{n-m+1}{m} \times \sum_{i=m}^n \frac{1}{2^{i-m}} \quad \text{if } m > 0, \quad \infty \text{ otherwise}$$
(3)

$$D_4(X,Y) = \frac{n-m+1}{n+1} \times \sum_{i=m}^n \frac{1}{2^{i-m}}$$
(4)

Note that unlike D_1 , the remaining distances do not consider any match after the first mismatch occurs. The actual distances are obtained by multiplying the total penalty by a factor which is intended to reward a long matching prefix, penalize significant mismatches or, both.

Besides these distances, we also considered the well-known Levenstein or edit distance between strings [Levenstein 1966]. This distance counts the minimum number of edit operations (inserting, deleting, or substituting a letter) required to transform one string to the other.

In Figure 1, we consider two pairs of strings (astronomer, astronomically) and (astronomer, astonish) as examples. The values of the various distance measures for these pairs are shown in the figure. According to D_1 , D_2 , D_3 , and D_4 , astronomer and astonish are farther apart than astronomer and astronomically. This agrees with our intuition. However, the edit distance is lower for the second pair. This example suggests that the new distance measures may be more suitable for our purpose than the traditional edit distance.

4. LEXICON CLUSTERING

The distance functions defined previously are used to cluster words into homogeneous groups. Each group is expected to represent an equivalence class consisting of morphological variants of a single root word. The words within a cluster are stemmed to the "central" word in that cluster. Since the number of natural clusters is unknown a priori, partitional clustering algorithms like k-means are not suitable for our task. Graph-theoretic clustering algorithms appear to be the natural choice in this situation because of their ability to detect natural clusters in the data.

Three variants of graph-theoretic clustering are popular in the literature, namely, *single-linkage*, *average-linkage*, and *complete-linkage* Jain et al. [1999]. Each of these algorithms is of hierarchical (agglomerative or divisive) nature. In their agglomerative form, the cluster tree (often referred to as a dendrogram) consists of individual data points as leaves which are merged to form groups of points at higher levels. The groupings at each level represent a clustering of the data. In all the aforementioned three algorithms, the two most "similar" groups of points (possibly singletons) are merged at each level. The algorithms differ in the way the similarity between the groups is defined.

In the single-linkage method, the similarity between two groups is defined as the maximum similarity between any member of one group and any member of the other. Groups only need to be similar in a single pair of members in order to be merged. Single-linkage clusters can be long and branched in highdimensional space and the merging criterion often causes "chaining," where a single element is continually added to the tail of the biggest cluster. Singlelinkage clustering can be obtained by constructing a minimal spanning tree of the data points and recursively deleting the heaviest edges to obtain the desired number of clusters.

In the average-linkage method, the similarity between two groups of points is defined by the mean similarity between points in one cluster and those of the other. In contrast to single linkage, each element needs to be relatively similar to all members of the other cluster, rather than to just one. Averagelinkage clusters tend to be relatively round or ellipsoid. Average linkage can be approximately computed quite inexpensively by considering the similarity between the means of each cluster (if they can be computed).

In the complete-linkage algorithm, the similarity of two clusters is calculated as the minimum similarity between any member of one cluster and any member of the other. Like single linkage, the probability of an element merging with a cluster is determined by a single member of the cluster. However, in this case the least similar member is considered, instead of the most similar. In other words, the merged cluster has the smallest possible diameter. Consequently, completelinkage clusters tend to be very compact. Complete-linkage clustering can also be described in terms of a clique. Let d_n be the diameter of the cluster created in step n of complete-linkage clustering. Define graph G(n) as the graph that links all data points with a distance of at most d_n . Then the clusters after step n are the cliques of G(n). The nature of the lexicon suggests that the most compact clusters would be useful. Thus, we choose the compete-linkage algorithm for our experiments.

Determining the number of clusters. As mentioned before, in graph-theoretic clustering methods, clusters are obtained by deleting the heaviest edges of the cluster tree. In other words, all edges above some threshold may be deleted to obtain the desired number of clusters. There is an inverse relation between the chosen threshold and the number of clusters generated. A high threshold results in a small number of clusters, each of which is relatively large. Conversely, a low threshold results in a larger number of relatively small clusters.

18:8 • P. Majumder et al.

Obviously, the choice of threshold is an important issue. If a high threshold is chosen, we get an aggressive stemmer which forms larger-than-actual stem classes, where semantically unrelated forms are conflated erroneously. If the chosen threshold is too low, we get a lenient stemmer which fails to conflate related forms that should be grouped together. Thus, choosing a threshold which results in clusters that accurately represent the true stem groups is the basic challenge in the case of cluster-based stemming.

In our experiments (see the next section), we find a suitable edge-weight threshold empirically. Given a lexicon, we first compute the number of clusters generated at various threshold values. This gives us a number-of-clusters versus. threshold curve. Next, we look for step-like regions in this curve. A *step* is a region where the curve flattens out, that is, the number of clusters does not change much as the threshold value is changed. A threshold θ is then chosen from such a region as a candidate threshold for generating the desired stem classes.

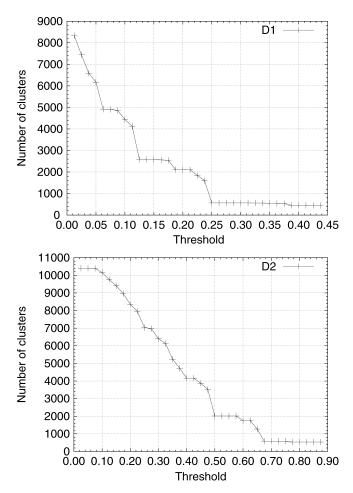
Figures 2 and 3 show the variation in the number of clusters with threshold value using the string distances D_1 , D_2 , D_3 , D_4 defined previously. The lexicon used to generate these graphs was constructed from the *Wall Street Journal* (WSJ) documents on Tipster disks 1 and 2. If the number of clusters changes by less than 10 for 2 successive threshold points on the *x*-axis, we regard this portion of the curve as a step. It turns out that these curves have multiple steps and therefore, multiple candidate threshold values may be obtained from each curve. These candidate values are used in our experiments reported in the next section.

5. EXPERIMENTS

The primary goals of our experiments were the following:

- Expt. (1) to choose the most effective distance measure from D_1 , D_2 , D_3 , D_4 , and determine a threshold value θ that results in good retrieval performance when used with this measure in the clustering step;
- Expt. (2) to verify that the proposed stemming method does indeed yield improvements in retrieval performance;
- Expt. (3) to compare the performance of the proposed stemmer with traditional algorithms such as Porter's for the English language; and
- Expt. (4) to study how well the method works for other languages, namely French and Bengali.

For these experiments, a test collection is needed. While standard ones are available for English, no such test collection is available for Bengali. Motivated by the nature of the test corpora commonly used for IR experiments, we have recently constructed a corpus of about 50,000 news articles taken from the most popular Bengali daily in India. This collection has been described in more detail by Majumder et al. [2004]. The collection has been supplemented by 25 queries. We are in the process of collecting relevance judgements for this query set using the pooling approach used at TREC. The absence of comprehensive relevance judgements precludes the possibility of using the Bengali data for the entire set



YASS: Yet Another Suffix Stripper • 18:9

Fig. 2. Variation in number of clusters with edge-weight thresholds for D_3 and D_4 on WSJ.

of experiments, even though our investigations were initially motivated by the need to construct a stemmer for Bengali. Also, since no stemmer for Bengali exists, the only baseline that we can compare with is a retrieval run that uses no stemming.

We therefore decided to tune and evaluate the stemmer (aforesaid experiments 1–3) using a standard English collection. Accordingly, we chose the WSJ and AP collections from TIPSTER disks 1 and 2, and TREC queries 1–200 for our primary experiments. The size of these corpora and the corresponding lexica are shown in Table I. Finally, for experiment 4, we also conducted some runs on Bengali (using our data) and French (using the LeMonde dataset from CLEF). The results of these experiments are presented next.

5.1 Expt. 0: Baseline Strategies

We used the SMART system Salton [1971] for all our experiments. For the baseline run, queries and documents were indexed without any stemming.

18:10 • P. Majumder et al.

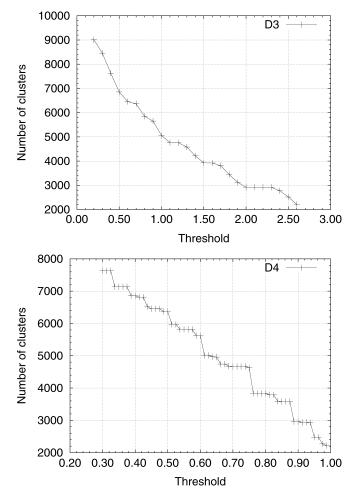


Fig. 3. Variation in number of clusters with edge-weight thresholds for D_3 and D_4 on WSJ.

Table I. Size of English Corpora Used in Our Experiments

Corpus	Size (MB)	# Documents	Size of Lexicon
AP	497	164601	262128 words
WSJ	514	173252	179387 words

Stopwords were removed, however. The Lnu.ltn Buckley et al. [1996] weighting strategy was used. We then indexed the documents and queries using (in turn) two conventional stemmers for English: Porter's [1980] and Lovin's [1968]. SMART uses a version of Lovin's stemmer by default. As most of the literature refers to Porter's stemmer, we also incorporated it within SMART. Additionally, we implemented a stemmer described by Roeck and Al-Fares [2000] that is also clustering based, but which uses an n-gram-based string-similarity measure.

			· •				
D1							
θ	0.023	0.046	0.069^{*}	0.104	0.138^{*}		
AvgP	0.3634	0.3732	0.3677	0.3469	0.3367		
D2							
θ	0.21	0.31	0.41*	0.54^{*}	0.61^{*}		
AvgP	0.3675	0.3721	0.3600	0.3403	0.3401		
		Ι)3				
θ	1.15^{*}	1.35	1.55^{*}	1.75	2.15^{*}		
AvgP	0.3748	0.3787	0.3796	0.3785	0.3727		
D4							
θ	0.56^{*}	0.71^{*}	0.86^{*}	1.01	1.16		
AvgP	0.3650	0.3662	0.3775	0.3726	0.3396		

Table II. Retrieval Results for Various Distance Measures and Thresholds (WSJ, queries 151–200)

5.2 Expt. 1: Distance Measure and Threshold Selection

Next, we integrated the four clustering-based stemmers within SMART. Our first set of experiments was intended to help us choose the most effective distance measure, along with an appropriate threshold value for use in subsequent experiments. For these experiments, we used only the WSJ subcollection and TREC queries 151–200, with the hope that a threshold value learned from this dataset would be stable enough to be used on other datasets as well (see the end of this section for verification).

For each of the distances D_1 , D_2 , D_3 , and D_4 , we considered 5 different clustering thresholds for a total of 20 retrieval runs. Table II shows the mean average precision obtained for each of these retrieval runs. The initial set of threshold values that we tried corresponds to the midpoints of the step-like regions in Figures 2 and 3. These have been marked with a^{*} in Table II. The remaining threshold values were added at roughly equal intervals before, in between, or after the initially chosen values.

The results for each distance measure were analyzed using the Tukey HSD test [Hsu 1986]. Based on this test, the results can be roughly separated into two categories for D_1 , D_2 , and D_4 . For example, when using D_2 , setting θ to 0.21, 0.31, or 0.41 yields significant improvements compared to using the other two values of θ . However, the differences between these three runs were not found to be significant. Likewise, for D_4 , results obtained using $\theta = 0.56$, 0.71, 0.86, and 1.01 were not significantly different, but setting $\theta = 1.16$ caused a significant degradation in performance. Interestingly, for D_3 no significant differences in retrieval performance were found for the range of threshold values used.

Table III presents a comparison of the various distance measures. A suitable threshold value is chosen for each measure based on the results in Table II. The results of the baseline (no stemming), Porter, Lovins, and n-gram-based runs are also included for comparison. The differences in effectiveness of the four distance measures were not found to be significant, but since D_3 seems to be

ACM Transactions on Information Systems, Vol. 25, No. 4, Article 18, Publication date: October 2007.

18:11

18:12 • P. Majumder et al.

	No Stemming	$D_1 - 0.046$	$D_2 - 0.31$	$D_3 - 1.55$	$D_4 - 0.86$	Lovins	Porter	<i>n</i> -gram
Rel ret	3082	3235	3249	3268	3265	3318	3290	3171
P_{20}	0.4920	0.5020	0.4960	0.5090	0.5130	0.5030	0.5060	0.4960
Avg.P	0.3505	0.3732	0.3721	0.3796	0.3775	0.3746	0.3746	0.3595

Table III. Retrieval Results for Various Stemmers (WSJ, queries 151-200)

Table IV. Performance of D_3 -Based Stemmer at Different Clustering Thresholds (AP, queries 151–200)

$\theta \rightarrow$	No-Stem	1.35	1.55	2.15
Rel Ret	3887	4140	4133	4130
P_{20}	0.4740	0.4940	0.4900	0.4960
Avg.P	0.3514	0.3762	0.3776	0.3771
<u>-</u>	•	-	•	•

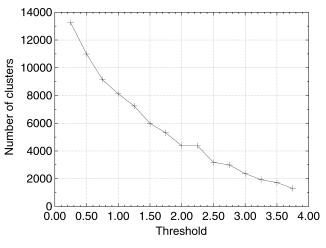


Fig. 4. Number-of-clusters vs. threshold curve for AP.

the least sensitive with respect to variation in threshold value, we chose this measure for our subsequent experiments.

Our next goal was to study the stability of the threshold chosen earlier. We therefore tested the D_3 -based stemmer using a different collection, namely the AP articles from TIPSTER disks 1 and 2 (the query set remained the same). Table IV summarizes the results obtained using the D_3 -based stemmer at various clustering thresholds for the AP dataset. Once again, the performance of the stemmer is not significantly affected by the choice of threshold; in particular, $\theta = 1.55$ appears to be an acceptable choice for this dataset also. An examination of the number-of-clusters versus threshold curve for the AP lexicon (see Figure 4) shows that there is a "step" between $\theta = 2.00$ and 2.25. From Table IV, it is clear that a threshold value chosen from this step would also be acceptable for this dataset.

5.3 Expts. 2 and 3: Comparison with Baseline Strategies

The next set of experiments compares the performance of the D_3 -based stemmer with baseline strategies (no stemming, and Porter's stemmer). For this

YASS: Yet Another Suffix Stripper • 18:13

		WSJ						
	No Stemming	D_3	Porter					
Rel ret	16831	$17245\ (+2.5\%)$	17236 (+2.4%)					
P_{20}	0.5293	0.5368 (+1.4%)	$0.5340\ (+0.9\%)$					
Avg.P	0.3647	0.3811(+4.5%)	0.3789(+3.9%)					
	AP							
	No stemming	D_3	Porter					
Rel ret	16241	16732 (+3.0%)	$16805\ (+3.5\%)$					
P_{20}	0.4732	0.4857 (+2.6%)	$0.4895\ (+3.4\%)$					
Avg.P	0.3799	0.3916 (+3.1%)	$0.3956\ (+4.1\%)$					

Table V. Performance of D_3 -Based Stemmer for TREC Queries 1–200

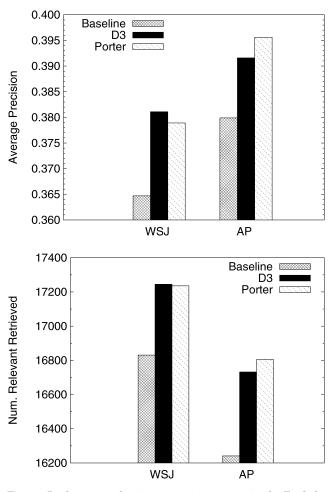


Fig. 5. Performance of various stemming strategies for English.

comparison, we use TREC queries 1-200 with both the AP and WSJ collections from TIPSTER disks 1 and 2. The results are summarized in Table V. Figure 5 shows the same comparison graphically.

18:14 • P. Majumder et al.

v			5			
	WSJ	AP				
D_3 better	Porter better	D_3 better	Porter better			
98 (40)	102 (36)	89 (26)	103 (41)			

Table VI. Queries for Which Performance Differs by > 5%

In terms of overall performance, our stemmer and Porter's both yield comparable improvements over the baseline (no stemming). The difference in mean average precision for the baseline and D_3 runs was found to be statistically significant (paired *t*-test, 200 observations, P = 0.0026 for AP, $P = 1.2 \times 10^{-6}$ for WSJ). In contrast, the difference in performance between the D_3 -based and Porter's stemmers was not significant (paired *t*-test, P = 0.23 for AP, P = 0.27for WSJ). We repeated the tests of significance using the number of relevant documents retrieved for each query (instead of the average precision), and reached the same conclusions.

5.3.1 *Query-Wise Analysis of Results.* To better understand the difference between the two stemmers, we did a query-by-query analysis of the results. Table VI shows the number of queries for which each method outperforms the other (in terms of average precision). The numbers in parentheses indicate the number of queries for which the performance of the two stemmers differs by more than 5%.

We manually examined some of these queries where the performance variation was large. Query number 128 (i.e., privatization of state assets) is an example where the D_3 stemmer achieves an average precision of 0.3381, and retrieves 211 relevant documents. The corresponding figures for Porter's stemmer are 0.2296 and 175. The total number of relevant documents for this query is 296. The key to the performance difference lies in that fact that Porter's stemmer conflates both the query terms "privatization" and "private" to "privat". Because of such aggressive stemming, a specific term like "privatization" (which happens to be important for this particular query) is conflated to a more general term, and gets a low idf (inverse document frequency) value. In contrast, D_3 assigns these words to different clusters. As a result, the query is indexed using the more specific term "privatization". Of course, it is possible to construct examples where conflating "privatization" and "private" would be beneficial. In such cases, Porter's stemmer would perform better than D_3 .

Query 26 (i.e., tracking influential players in multimedia) is one such example. This query contains the word "develop". At $\theta = 1.55$, D_3 places "develop" and "development" into two separate clusters, whereas Porter correctly places them in the same equivalence class. As expected, relevant documents containing the word "development" are ranked more highly by Porter's stemmer than D_3 . Likewise, for query 75 (i.e., automation), Porter's stemmer converts "automation", "automate", and "automated" to "autom", while D_3 places these words in two separate clusters.

One general problem with Porter's stemmer (so far as retrieval is concerned) is that it does not seem to strip the possessive marker's from the end of words.¹

 $^{^1\}mathrm{The}$ version of Porter's stemmer that is available from http://snowball.tartarus.org/ does not do this.

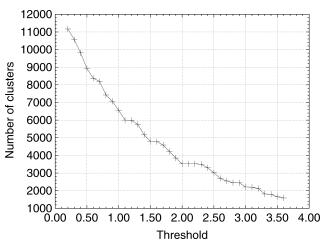


Fig. 6. Number-of-clusters vs. threshold curve for the LeMonde corpus.

Table VII. Performance of D_3 -Based Stemmer on the French LeMonde Corpus

	No Stemming	$D_3(1.15)$	$D_3(1.55)$	$D_3(2.10)$	Porter
Rel ret	516	540	538	538	540
P_{20}	0.2222	0.2611	0.2578	0.2522	0.2467
Avg.P	0.3987	0.4301	0.4334	0.4153	0.4284

Likewise, words like "largest" and "strongest" are not converted to "large", "strong".

Overall, Table VI shows that in a large set of sample queries, the honors are about equally divided between the two methods. This is also in keeping with the results of the *t*-tests reported earlier.

5.4 Expt. 4: Performance on French and Bengali Data

5.4.1 French Run. For these experiments, we used the LeMonde94 text collection, along with 50 French topics (41 to 90) designed for this corpus. This data is available as a part of the CLEF dataset. We conducted 3 retrieval runs: the first does not use stemming, the second uses the French version of Porter's stemmer available from http://snowball.tartarus.org/, and the third uses the D_3 -based stemmer.

As in the case of English, the issue of threshold selection has to be addressed. In accordance with the strategy suggested in Section 4, we first ploted the number-of-clusters versus threshold curve (see Figure 6) to identify a suitable threshold for clustering the lexicon. Three prominent steps are observed around $\theta = 1.15, 1.55, \text{ and } 2.10$. The results for all runs are shown in Table VII.

We first observe that a threshold of 1.55 works well for this collection also. As in the case of English, the D_3 -based method yields significant improvements

YASS: Yet Another Suffix Stripper 18:15

ACM Transactions on Information Systems, Vol. 25, No. 4, Article 18, Publication date: October 2007.

18:16 • P. Majumder et al.

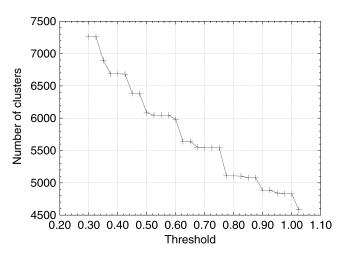


Fig. 7. Number-of-clusters vs. threshold curve for the ABP corpus.

in performance over the baseline (paired *t*-test, 45 observations, P = 0.03).², Also, its performance is comparable to that obtained using Porter's stemmer (paired *t*-test, 45 observations, P = 0.73).

5.4.2 Bengali Run. Unlike English and French, there is no available judged relevance corpus for Bengali. In general there are few available language resources for Indian languages. We constructed a corpus containing news articles from the most popular printed Bengali daily in India, Anandabazar Patrika (ABP). The Bengali alphabet set is larger than English and has about 49 characters. The size of the Bengali lexicon extracted from the ABP corpus was 301,562 words. The Bengali lexicon was then clustered using complete-linkage agglomerative clustering. Once again, for clustering the Bengali lexicon, we chose D_3 as our distance measure.

A stopword list for Bengali was constructed by taking the 500 most frequent terms from the lexicon and then manually identifying a list of 354 words from the whole set. The stopwords thus selected were mostly articles and indeclinables, prepositions and conjunctions. Interestingly, nouns like *Budhbar* (Wednesday) and Kolkata (Calcutta) were among the top 500 terms, although we did not include them in the stopword list. For all runs the stopwords were removed first. We constructed 25 topics in Bengali with title and narration fields and retrieved 20 documents using the title only. The average title length in terms of words is 4.4. Since comprehensive relevance judgements were unavailable, we manually judged the top 20 documents per query and measured the precision for this set (P_{20}).

We started by adopting the same threshold value (1.55) that works well for English and French. For further clues, we examined the number-of-clusters versus threshold curve for Bengali (see Figure 7). The curve has several step-like regions, with a fairly long step of around 0.55. We also performed a retrieval run

 $^{^2}$ Since there were no relevant documents for 5 queries, the evaluation was based on 45 (rather than 50) queries.

YASS: Yet Another Suffix Stripper • 18:17

	Unstemmed-run	Stemmed-run@1.55	Stemmed-run@0.55
Rel ret	178	216 (+38)	248 (+70)
P_{20}	0.3560	0.4320(+21.3%)	$0.4960\ (+39.3\%)$

Table VIII. Number of Relevant Documents and P_{20} in Bengali Runs

with this threshold. We could have chosen points from the remaining steps also, but this procedure was skipped since precision has to be manually measured for every point. The results for these runs are shown in Table VIII.

Unstemmed and stemmed runs at 1.55 and 0.55 retrieve 178, 216, and 248 relevant documents, respectively. Stemmed runs thus retrieve 39 and 70 more relevant documents (an average of 1.3 and 2.33 more relevant documents per query). The relative improvement observed using stemming for Bengali is 21.3% and 39.3%, respectively. These improvements were found to be statistically significant (paired *t*-test, 25 observations, *P*-value (1-tail) = 0.010 and 0.004, respectively). Thus, for a highly inflected language like Bengali, stemming substantially improves retrieval effectiveness.

Table VIII also suggests that while $\theta = 1.55$ works well for both English and French, better results may be achievable for Bengali with a lower threshold. This is not entirely surprising, since Bengali and English orthography are different by nature. However, a detailed investigation of this issue—threshold selection for Bengali and related languages (e.g., Assamese, Oriya)—will have to wait until comprehensive datasets are available in these languages.

6. CONCLUSIONS AND FUTURE WORK

With the worldwide proliferation of the Internet, increasing amounts of information are becoming available online in languages that have not received much attention from the IR/NLP community and for which language resources are scarce. For this available information to be useful, it has to be indexed and made searchable by an IR system. Stemming is one of the basic steps in the indexing process. In this article, we have proposed a stemming algorithm that is corpus based, and does not rely on linguistic expertise. Retrieval experiments on English, French, and Bengali datasets show that the proposed approach is effective for languages that are primarily suffixing in nature. More specifically, we conclude that: (i) Stemming improves recall for Indian languages like Bengali; and (ii) the performance of a stemmer generated by clustering a lexicon without any linguistic input is comparable to that obtained using standard, rule-based stemmers such as Porter's. Our experiments have, however, raised some issues that need further investigation in future work.

Using a corpus sample for stemmer generation. Clustering is computationally the most expensive step in our approach. One way to cut down on the amount of time needed for this step would be to use a smaller lexicon constructed from a subsample of a given corpus. As sample size decreases, the possibility of covering most morphological variants will also decrease. Naturally, this would result in a stemmer with poorer coverage. The nature of the corpus from which the lexicon is generated also determines the coverage of the final stemmer. A corpus that includes documents besides news articles may

ACM Transactions on Information Systems, Vol. 25, No. 4, Article 18, Publication date: October 2007.

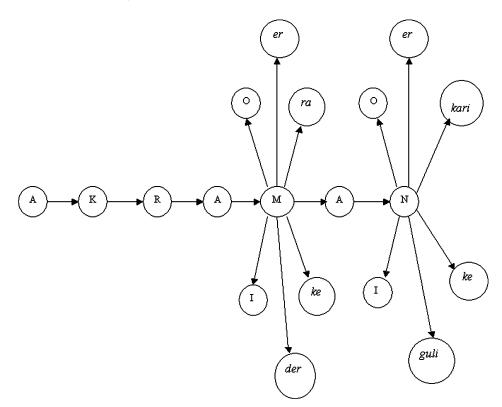


Fig. 8. Trie structure implemented on a cluster.

enrich the lexicon. In future work, we intend to study the effect of corpus size and nature on building language-independent stemmers.

Handling excessive conflation. For the Bengali lexicon, we have observed a few instances where two semantically different terms fall in the same cluster due to their string similarity. For example, *Akram* (the name of a cricketer from Pakistan) and *akraman* (to attack) fall in the same cluster, as they share a significant prefix. This problem cannot be addressed by tuning the clustering threshold, since a threshold that separates these strings would also separate pairs such as *akramankarider* (the attackers') and *akraman*, which rightfully belong to a single cluster.

To handle such cases in Bengali, the following strategy may help. Clusters containing two or more roots and their morphological variants are generally bigger than average. We could build a Trie from the strings in these clusters, and check the fan-outs at each node. If the fan-out exceeds a certain limit at a particular node, we may hypothesize that the word, formed by the alphabet sequence from the root to that node, forms a separate root word. Figure 8 shows how this approach would work for the particular example cited previously. Further experimentation using a much larger set of real-life queries is needed to estimate the seriousness of this problem, and the effectiveness of the trie-based approach outlined before.

ACKNOWLEDGMENTS

We would like to thank the anonymous reviewers for their comments and suggestions, which particularly benefited the experiments section. We would also like to acknowledge Sumit Saha for preparing 25 Bengali topics for the ABP corpus. The statistical tests of significance were done using R (http://www.R-project.org), and the plots were generated using Gnuplot (http://www.gnuplot.info).

REFERENCES

- ADAMSON, G. AND BOREHAM, J. 1974. The use of an association measure based on character structure to identify semantically related pairs of words and document titles. *Inf. Stor. Retrieval 10*, 253–260.
- BACCHIN, M., FERRO, N., AND MELUCCI, M. 2005. A probabilistic model for stemmer generation. Inf. Process. Manage. 41, 1, 121–137.
- BUCKLEY, C., SINGHAL, A., AND MITRA, M. 1996. Using query zoning and correlation within SMART: TREC 5. In the 5th Text Retrieval Conference.
- BUCKLEY, C., SINGHAL, A., AND MITRA, M. 1995. New retrieval approaches using SMART: TREC 4. In the 4th Text Retrieval Conference.
- GEY, F., KANDO, N., AND PETERS, C. 2002. Cross language information retrieval: A research roadmap. SIGIR Forum 37, 1, 76–84.
- GOLDSMITH, J. 2001. Unsupervised learning of the morphology of a natural language. *Comput. Linguist.* 27, 2, 153–198.
- GOLDSMITH, J. A., HIGGINS, D., AND SOGLASNOVA, S. 2000. Automatic language-specific stemming in information retrieval. In *Proceedings of the Workshop on Cross-Language Evaluation Forum* (CLEF), 273–284.
- Hsu, J. 1986. Multiple Comparisons: Theory and Methods. Chapman and Hall.
- JAIN, A. K., MURTY, M. N., AND FLYNN, P. J. 1999. Data clustering: A review. ACM Comput. Surv. 31, 3, 264–323.
- KROVETZ, R. 2000. Viewing morphology as an inference process. Artif. Intell. 118, 277-294.
- LARKEY, L. S., BALLESTEROS, L., AND CONNELL, M. E. 2002. Improving stemming for Arabic information retrieval: Light stemming and Co-occurrence analysis. In (SIGIR) '02: Proceedings of the 25th Annual International ACM SIGIR Conference on Research and Development in Information Retrieval. ACM Press, New York, 275–282.
- LEVENSTEIN, V. I. 1966. Binary codes capable of correcting deletions, insertions and reversals. *Commun. ACM* 27, 4, 358–368
- LOVINS, J. 1968. Development of a stemming algorithm. Mech. Trans. Comput. Linguis. 11, 22-31.
- MAJUMDER, P., MITRA, M., AND CHAUDHURI, B. 2004. Construction and statistical analysis of an Indic language corpus for applied language research. Computing Science Tech. Rep. TR/ISI/CVPR/01/2004, CVPR Unit, Indian Statistical Institute, Kolkata.
- OARD, D. W., LEVOW, G.-A., AND CABEZAS, C. I. 2001. CLEF experiments at Maryland: Statistical stemming and backoff translation. In Revised Papers from the Workshop of Cross-Language Evaluation Forum on Cross-Language Information Retrieval and Evaluation (CLEF), Springer, London, 176–187.
- PORTER, M. F. 1980. An algorithm for suffix stripping. Program 14, 3, 130-137.
- RAMANATHAN, A. AND RAO, D. 2003. A lightweight stemmer for Hindi. In Proceedings of the 10th Conference of the European Chapter of the Association for Computational Linguistics (EACL), on Computatinal Linguistics for South Asian Languages (Budapest, Apr.) Workshop.
- ROECK, A. AND AL-FARES, W. 2000. A morphologically sensitive clustering algorithm for identifying Arabic roots. In *Proceedings of the 38th Annual Meeting of the Association for Computational Linguistics.*
- ROGATI, M., MCCARLEY, S., AND YANG, Y. 2003. Unsupervised learning of Arabic stemming using a parallel corpus. In Proceedings of the 41st Annual Meeting of the Association for Computational Linguistics, E. Hinrichs and D. Roth, eds, 391–398.

18:20 • P. Majumder et al.

SALTON, G., ED. 1971. The SMART Retrieval System—Experiments in Automatic Document Retrieval. Prentice Hall, Englewood Cliffs, NJ.

XU, J. AND CROFT, W. B. 1998. Corpus-Based stemming using cooccurrence of word variants. ACM Trans. Inf. Syst. 16, 1, 61–81.

Received September 2005; revised November 2006; accepted February 2006